





ELECTRIC VEHICLE





CCS1 Charging Port



E-Motor



Display



Power Cradle



Frame Layout

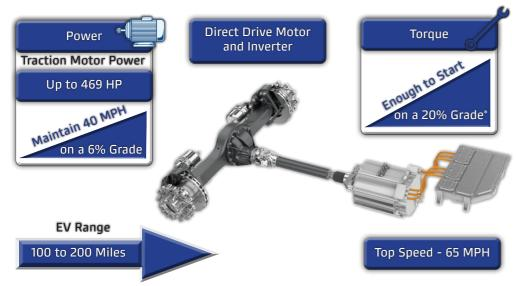


E-Motor and Cradle

INTRODUCING KENWORTH'S ZERO-EMISSION, BATTERY-ELECTRIC TRUCKS


As you look for ways to meet increasingly stringent urban restrictions on noise and emissions, we have a solution: Kenworth K270E Class 6 and K370E Class 7 battery-electric trucks. These popular – and proven – platforms combine fully-integrated, state-of-the-art electric powertrains with superior visibility, maneuverability and driver comfort. High-density battery packs deliver up to a 200 mile range with zero emissions and a rapid two-hour DC re-charge. Perfect for local distribution, pickup and delivery and last mile logistics applications.

Practical & Proven Performance



Choose from two direct-drive motors rated at 355 hp and 459 hp, depending on your application. This highly efficient design provides enough torque to start the load from a stop on a 20% grade and the power to maintain 40 mph on a 6% grade while fully loaded. Regenerative braking in stop-and-go city conditions recharges the battery and extends brake life.

Flexible Lithium Iron Phosphate Battery Options



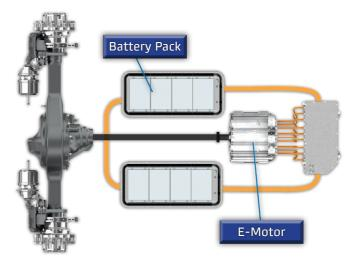
Select from 141 kWh and 282 kWh battery packs for driving ranges of 100 and 200 miles, respectively, on a single charge. Ideal for local and regional distribution. The high-energy density battery packs can be fully recharged in under two hours using the vehicle's DC fast-charging system. End-of-shift and overnight AC charging is also available.

Compact Designed Power Cradle



All of the components necessary to run the e-powertrain, as well as HVAC, are located in one, easy-to-reach power cradle under the cab - the space typically occupied by a diesel engine.

Precision Engineered Frame Layout



Fully integrated and perfectly balanced, the system configuration optimizes weight distribution with batteries mounted outside and air tanks mounted inside the frame rails.

K270EI K370EI Specifications

EMotor

- HV2600, 355HP
- HV3600, 469HP

Equipment

- Two PACCAR 700 CCA Batteries
- Two PACCAR 1000 CCA Batteries

Gross Axle Weight Rating

- K270E Front 10.000 lbs.
- K370E Front 12,000 lbs.
- K270E Rear 16,000 lbs.
- K370E Rear 21,000 lbs. 5.57
- Rear Axle Ratio
- Rear Axle Ratio 4.63 with 19.5" Tires

Suspensions

- Front Suspension Parabolic Spring
- Rear Suspension Reyco Mechanical
- Rear Suspension Hendrickson HAS210 or HAS230 Air Ride

Wheels / Tires / Brakes

- · Wheels 22.5" Steel Painted White
- Wheels 19.5" Steel Painted White
- Aluminum Wheels
- Tires F/R: Bridgestone 11R22.5"
- Tires F/R: Bridgeston
- Brakes Front and Rea
- Front Air Disc

Frame

- 33.9" Frame Spacing
- Steel Painted Gray Bumper
- Section Properties Per Rail -Frame Section Modulus RBM 11.65 Cu In, 1,398,664 lb/in

Electrical System

- Exterior Lighting 12 Volt
- Two 12-Volt Power Ports in Cab
- Body Builder Connections 12 Volt

Cab

- Hydraulic 55 Degree Tilting Steel Cab
- K270E/K370E 78.6" Top of Frame Rail to Top of Cab 22.5" Tires
- K270E/K370E 52.2" Bumper to Center of Front Axle 22.5" Tires
- 82.5" Cab Width
- Driver Seat Air Suspension
- Passenger Seat 2-Person Bench
- Passenger Seat Single Person Air Ride
- Center Storage Console and Cupholders
- Heater and Air Conditioning
- Cruise Control
- Power Windows
- Power Mirrors
- Heated Mirrors
- Doors Open 90 Degrees

- Cab Suspension Maintenance-Free
- Outside Air Temperature Display
- Coolant Temperature Display
- Dual Air Pressure Gauges
- AM/FM/WB/USB, Bluetooth Radio
- AM/FM/CD/WB/USB, Bluetooth Radio

Paint

- Cab Ice White Axalta N8870
- Frame Black

Options

- Speakers and Wiring for Customer Installed Radio
- Rear Shock Absorbers Revco
- Rear Axle Stabilizer Bar Reyco
- Rear Differential Lock
 - Rear Mud Flap Hanger & Shields
- Backup Alarm
- Wiring Only for Customer Installed Backup Alarm
- Orange Seat Belts
- **Red Seat Belts**
- 10kW ePTO option

sion

Laden

8.3 18.5 36.0 0.2

BOC or EOF charging receptacle options

one 19.5"		11 -	Dimensions in Inches	Available Wheelbases			Dimension in	Spring Suspension		Air Suspens	
ear Drum	BBC 63.4	-		206	218	274	Inches	Unladen	Laden	Unladen	L
			Effective CA	182	194	263	AMA	9.0	7.5	8.5	
Ī			AE	108	120	120	AMV	20.0	18.5	20.0	
			WB	206	218	274	НА	39.5	37.0	38.5	
			TL	366	390	446.2	HBV		1.5		
71.2			Body Length - Feet (M)	24 (7.3)	26 (7.9)	30 (9.2)					
39		-13 +			-CA		 ни			E A	
	52.2						 		——AE	<u> </u>	
	,										



KENWORTH TRUCK COMPANY P.O. Box 1000 Kirkland, Washington 98083-1000 (425) 828-5000

CANADIAN KENWORTH COMPANY 6711 Mississauga Road N. Mississauga, Ontario L5N 4J8 (905) 858-7000

Charge Time Varies Based On Battery Size/Range Selected **‡Proposed Emissions Reduction Targets



Note: Equipment and specifications shown in this brochure are subject to change without notice. Consult with your Kenworth dealer at time of ordering for standard and optional equipment.

Scan this QR code for more information.

A PACCAR COMPANY